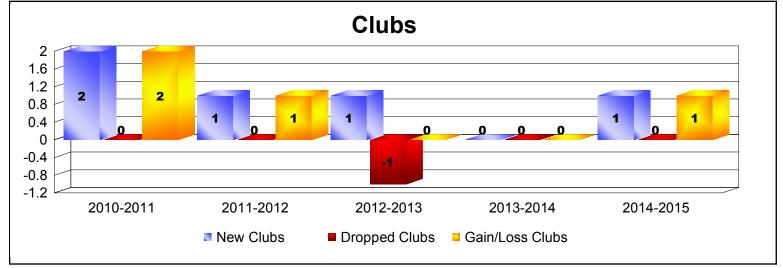
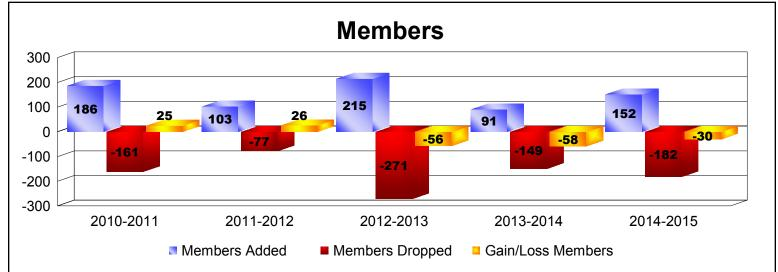
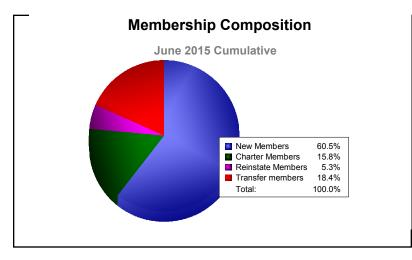
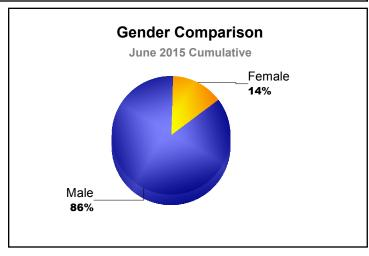
District 110AN As of June 2015 Cumulative

Year	New Clubs	Dropped Clubs	Gain/ Loss Clubs	New Members	Charter Members	Reinstate Members	Transfer Members	Total Member Added	Total Members Dropped	Gain/ Loss Members
2010-2011	2	0	2	138	42	3	3	186	-161	25
2011-2012	1	0	1	79	20	1	3	103	-77	26
2012-2013	1	-1	0	179	20	3	13	215	-271	-56
2013-2014	0	0	0	84	0	2	5	91	-149	-58
2014-2015	1	0	1	92	24	8	28	152	-182	-30
Average	1	0	1	114	21	3	10	149	-168	-19









MBR0065 Page 1 of 1 7/23/2015 9:08:56AM